Lechna



Discover our inspiring new pages with home décor and DIY ideas!



WE'RE EXCITED YOU ARE HERE!

Join us in celebrating LECHUZA's 20th anniversary!

Has it really been 20 years since we introduced our first designer planter with its innovative irrigation system to professionals with green thumbs? We have had a remarkable success story since then. From the beginning, our planters convinced plant and design aficionados alike - within their homes, outside on balconies, or in gardens. And today we are proud to present an impressive portfolio full of unique planters to suit every taste.

Plants – and the many possibilities they offer you to transform your own home, patio, or office into a green oasis - inspire us to come up with fresh ideas every day. This is why we have created this new catalog to show you the many home, décor and do-it-yourself ideas you can use to make your favorite spot a little more beautiful and comfortable.

Flip through the pages and let LECHUZA inspire you!

Your ECHT/2Ateam

PS: YOU WILL FIND AN OVERVIEW OF OUR WIDE ASSORTMENT STARTING ON PAGE 62



For 20 years we have remained committed to ...

- Sustainable production in Germany
- The highest quality materials and products
- Our intelligent irrigation system
- Unique, award-winning designs

FIND US ON SOCIAL MEDIA



■ YOUTUBE.COM/LECHUZA @LECHUZA.WORLD YOUTUBE.COM/LECHUZA























Page 20



Baking with candied blossoms

Modern chic for outdoor plantings







Design tips for large and small rooms



Page 6	LECHUZA'S 20TH ANNIVERSARY Interesting facts about the plant pros	URBAN GARDENING Creative space saver for herbs	Page 22	Page 36	PERFECT CLIMATE Which plants are right for which space?	OJO — YOUR PLANT PAL Make gardening child's play	Page 54
Page 8	NATURAL EYE - CATCHER Set exciting accents with plants	SUMMER IN THE CITY The perfect summer oasis	Page 26	Page 40	LUXURY LINE Meet HAVALO	LECHUZA PLANT SUBSTRATES The right substrate for every application	Page 58
Page 12	WATER IS LIFE The original irrigation system at a glance	HELLO SUMMER Tips for the perfect garden party	Page 30	Page 44	JAPANDI The best of both design worlds – Japan meets Scandi	OUR ASSORTMENT All of our products at a glance	Page 62
Page 16	OUTDOOR KITCHEN Cook, live, enjoy	SAVE THE BEES Do something good for the environment	Page 32	Page 48	EXTRAORDINARY Unique orchids	LECHUZA AT THE POS How to find us at your local retailer	Page 82
	A BREATH OF ELEGANCE	BLOSSOM'S BAKERY			A FEEL FOR SPACE		

Page 50

Page 34



LECHUZA'S 20TH ANNIVERSARY

So much can happen in 20 years. Whether you are already a long-standing customer or would like to become one, the trust you place in us every day confirms that we are on the right path. Thank you!



MADE IN GERMANY FOR 20 YEARS

Since we started out in 2000, we have been committed to high-quality production right here in Germany. This is why we are still headquartered in the Central Franconian town of Zirndorf and manufacture our planters and furniture in nearby Dietenhofen. Why change a good thing that has proven itself for so many years?

20 YEARS OF SUSTAINABILITY

We treat energy and resources with the utmost responsibility. This is why we also make sure that we work in an energy-efficient, resource-conserving manner. Moreover, we have always been committed to the environment, only manufacturing durable, long-lasting products that our customers can enjoy for years.

20 YEARS OF PIONEERING DESIGN

Manufacturing beautiful and functional planters has been important to us from the beginning. Our innovative ideas blend useful features with aesthetic design, reinforcing our role as a pioneer in the market. We created the original LECHUZA system, and we have inspired the industry time and again with our years of expertise and creativity.



JUST SOME OF OURS







20 YEARS OF QUALITY

From the very beginning, we have exclusively used premium plastics, and we process these with the help of our specialized knowledge of planters and furniture that meet the highest possible quality standards. Our stylish, solvent-free finishes not only lend our products their unmistakably aesthetic appearance, they also ensure maximum scratch resistance and UV resistance.

OUR PLANTERS ARE FULLY RECYCLABLE

PLANTER LINERS MADE FROM

LUU% RECYCLED* MATERIAL

WE PROCESS

9907

OF RECYCLED
PLASTICS
PER YEAR

REUSE OF PLASTIC WASTE IN PRODUCTION

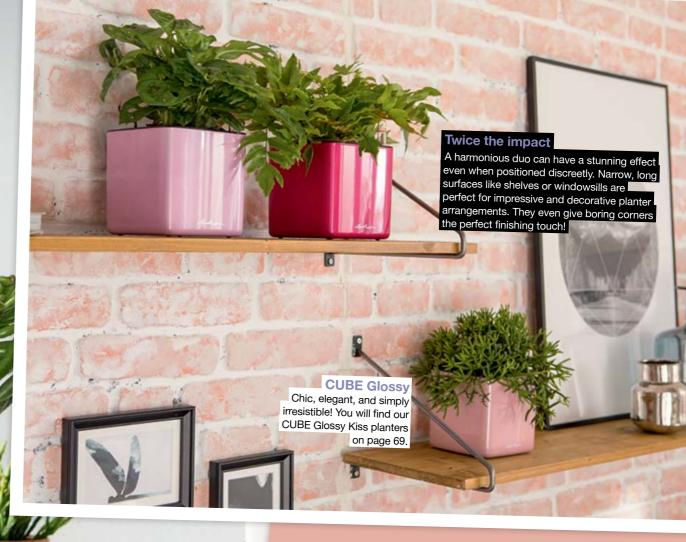
FOR PRODUCTION CISTERNS

* Post-Industrial Material (regrind)



Matural Ege-Catcher SET EXCITING U ACCENTS WITH PLANTS

Put the spotlight on your green roommates and turn every space into a green oasis. A gorgeous plant in a beautiful planter may look good, but it can get lost in the background if it disappears in a corner behind furniture. Learn how to transform your plants into genuine indoor stars!



Stronger together

Lackupa

Tiny planters with miniature cacti or succulents make an even greater impact when grouped together. An exciting blend of different planters lets you create totally unique plant arrangements.



CUBE Glossy makes every plant a star. Page 69





Plants need three essential things to grow and thrive: plenty of sunlight, soil that is jam-packed with nutrients, and naturally, water. Let us show you how simple plant care can be!



Just as nature intended!

Watering plants is not always easy. Water them too little and they will dry out; water them too much and you run the risk of waterlogging. This is why we developed an intelligent watering system that allows plants to receive just the right amount of water they need – just as nature intended. 🥻

Simple, efficient, one of a kind!

Our intelligent irrigation system imitates a natural environment for plants. Our LECHUZA-PON plant substrate supports plants and gives them all the important nutrients they need. It also regulates the supply of water to the roots so that the plant always receives the right amount of water without the risk of waterlogging.

Magnificent plants that thrive!

Even without a green thumb, our irrigation system lets you enjoy an abundance of green leaves and colorful flowers just as nature intended. All you need to do is ensure that there is enough water in the reservoir after repotting.

Water once, then sit back and relax!

The water reservoir in our irrigation system is easy to fill from the outside. The water level indicator always keeps you informed of the amount of water in the planter. And once the reservoir is full, you can sit back and relax, or even go on vacation. Your plants will receive all the water they need.



Classic system

Simply place the plant with LECHUZA-PON in the planter liner or directly in the planter. After the growing-in phase, your plant will receive all the water it needs from the reservoir.



Planting

Cover the separator with the supplied LECHUZA-PON substrate.

Set the plant and LECHUZA-PON in the planter and fill the planter with soil.

2. Growing-in phase

Over the next 12 weeks* continue to water the plant as you normally would, pouring water "onto" it from above. Once the growing-in phase is complete, the plant is able to care for itself.

3. Matering and dry phase

Following the growing-in phase, when watering the plant be sure to fill the water reservoir via the water supply shaft until the water level indicator reads "max." Now your plant will care for itself, thanks to LECHUZA.

If the water level indicator reads "min.," this indicates the start of the "dry phase" for the plant; this phase, can last 2–10 days*. After each dry phase, refill the water reservoir to "max." via the water supply shaft.

Mick system

Quick and simple, the wick allows you to keep small plants in their pots when planting them in the planter.



Gather your grow pot and wick.




Insert wick.



Place grow pot in planter. Water and enjoy.

NO REPOTTING NECESSARY!



^{*} depending on plant and location



ENJOY LIFE TOGETHER

Casual picnics and friendly barbecues are as much a part of summer as steak and potato salad, but an outdoor kitchen takes summer culinary delights to a whole new level! After all, what dishes can't be prepared with a grill and an outdoor stovetop? And best of all, the cook is part of the fun instead of being left alone in the kitchen.

COOK, LIVE, ENJOY

We enjoy life outdoors, relaxing and eating outside. So why not cook outside, too? We are proud to present the latest top summer trend, the outdoor kitchen!

Green table decorations

Small planters are the perfect additions to your decorated table. A tip for the perfect garden party: Herbs are wonderfully aromatic and when they are freshly cut they are ideal for individually seasoning dishes.





OUTDOOR LIVING

If there is enough space, why not combine an outdoor kitchen with an outdoor living room? With comfortable furniture and selected decorative elements, you can create a harmonious living space outdoors.

Decorative elegance Our CUBICO Premium also gives your outdoor area a touch of class. Page 70 Page 70

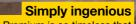
From inside to outside

In the summer, even indoor plants benefit from a bit of fresh air.
Simply bring your cozy living room environment to your patio or balcony!

Smooth surfaces, clear edges

Beautify your outdoor kitchen with the attractive CUBE design! Page 69

Above and beyond!
For true elegance,
discover our tall,
slim RONDO on page 73.



Our CLASSICO Premium is so timeless that there is no reason not to shine a spotlight on it.

Choose between four brilliant high-gloss and three stylish metallic finishes on page 67.

A Breath of Elegance

MODERN CHIC FOR OUTDOOR PLANTINGS

So timeless and sleek, so full of contrasts yet so harmonious. Sophisticated black and white is a timeless classic. No other style exudes more elegance and taste.

Bold blacks and whites are perfect for the patio or balcony. Furniture, floor coverings, awnings, seat cushions, flower boxes, decorative elements – everything is stylish in a monochrome look. On small balconies, for example, white should dominate to avoid a feeling of confinement, but black can be used throughout the patio.

Stark contrast

Black and white, two polar opposites. One is deep, dark, and sleek and the other is bright, open, and sensible. These two opposites collide, yet complement each other perfectly. This is why the tension between these two colors is far from disrupting; in fact, it is extraordinarily harmonious.

Elegant outward appearance

A general rule of thumb: Geometric shapes and symmetries underline the impact of black and white elements. Meticulously trimmed hedges and supported ornamental shrubs with flowing contours create the perfect backdrop in the garden. Clearly contoured planters, arranged in black and white pairs, lend structure to the surroundings while offering enough space for similarly shaped plants (e.g. box trees).

A walkway paved in black and white or black and white group seating – gives the garden a pleasantly stylish charm.

Charming elegance
Create intriguing
contrasts with our
CUBICO Premium on
page 70.

Accentuate!
Our CUBE Premium in white – an elegant eye-catcher, Page 71



Limit yourself to a couple of essential elements to give your entrance a touch of elegance. Two tall black planters with magnificent white flowers make a very confident style statement. Add a door and steps to match and the black and white look is complete.





Hanging pots

Small apartments might not have much floor space. However, flower pots are easy to hang. Alternatively, pots can also be placed on DIY hanging shelves. This not only saves space, it also gives spaces a casual look!

Keeps flowers and herbs fresher longer! Our handy CUBE Color is available in three great colors! Page 68

The planter already includes balcony brackets for the CUBE Color Triple.



FLOWER LADDER

Showcase lots of flowers in very little space.

It is easy to attach planted pots to the rungs

of a wooden ladder using hooks or similar

fastening devices. The advantage: You can

quickly redesign and rearrange herb ladders!

DIY TIP:

BUILD YOUR OWN HANGING SHELF

What you'll need:

- 8 square pieces of wood
- 1 board
- Screws and hooks
- Chains
- Saw
- Drill and power screwdriver
- Brushes and paint if desired



First saw the boards into uniformly sized pieces: Four of the pieces should be as long as the short side of the board. The other four pieces can be a little bit longer.



Drill holes into the ends of the boards and connect them to form two identical frames using the screws. Paint the frames if desired.



Set up the frames and push the board through so that it receives stable support from both brackets. Screw one hook into each top of the frame, attach the chains, and hang the shelf on the ceiling – wow!

Classic and flexible

Whether on a table, on the floor, or on a hanging shelf, the CLASSICO Color always feels at home! Page 64



WATCH JELENA'S DIY VIDEO AT: HTTPS://YOUTU.BE/KOGLWHQHSCO OR SIMPLY SCAN THE QR CODE.

Always a

plants! Page 68

real eye-catcher

Our CUBE Color Triple offers

enough room for up to three



SUMMER IN THE CITY



Lifeless grey cement without a hint of charm? This doesn't have to be the case! Instead, bring a world of fresh green to your balcony and create your very own wellness garden in even the smallest of spaces with fresh, organic fruits and vegetables!

For big and small The perfect fit for every plant: our CANTO Stone family on





EASY GARDENING

Fruits and vegetables must be properly cared for in order to thrive. An example is tomatoes - they need lots of sun, tend to thrive on south or west-facing balconies, and must also be watered evenly and regularly. No problem with LECHÚZA!

Tip: Moisture is bad for tomato leaves, which is why these plants should be protected from rain if necessary.

NEW: VEGGIEPON

See page 80 for more information about our new vegan plant substrate



page 63.



ORGANIC SUMMER FRESHNESS

The best thing about your own balcony garden is there's always something to pick or munch on and all of it is organic, freshly picked from your very own shrub or soil!

For that extra kick of freshness in the summer, fill a carafe with cool water and add freshly picked raspberries, lemon slices or a sprig of rosemary – refreshing and delicious!

OUTDOOR LIVING ROOM

Make your balcony paradise truly cozy with a few essential additions. Boldly colored cushions for comfy chairs and bamboo mats or artificial turf for the ground instantly transform your balcony into a relaxing oasis. Lamps, vases, or other decorative favorites give your balcony a unique atmosphere.



Plants bring nature to the balcony. Of course, position, orientation (e.g. south, west) and personal taste play a key role in finding the right balcony plants. Flowers and vegetables work well in space-saving balcony boxes, while floor planters make great homes for small fruit trees.





Multifaceted!

Our BALCONERA Collection is available as a color planter, in an organic wicker design, and in a natural stone look.



SCAN THE QR CODE FOR MORE INFORMATION ON THE TOPIC OF URBAN GARDENING.







Homemade salad dressing

A delicious, light salad is the perfect summer dish, especially when topped with homemade dressing.

For a super-quick mint-yogurt dressing, just stir two tablespoons of lime juice into 1 cup of yogurt, finely chop three mint springs and add them to the mixture, and stir thoroughly. Season with salt and pepper to taste and serve chilled!

Build the perfect privacy screen

for your patio with TRIO Cottage. Also ideal for small espalier trees or climbing plants. Page 66



FOR MORE INFORMATION AND GREAT SOURCES OF INSPIRATION VISIT OUR WEBSITE OR USE THE QR CODE BELOW.



SAVE THE BEES! DO SOMETHING GOOD FOR THE ENVIRONMENT

Nature is a complex ecosystem with a place and a job for all forms of life, and even the smallest of creatures can make a great impact. Our world would be a very different place without bees that fly from blossom to blossom.

> HOW YOU CAN HELP THE BEES?

These little bees need nourishment to survive. But, sustenance is particularly rare in densely-populated cities. Everyone must join in to make a difference!

HELPING THE BEES 2: NESTING PLACES

While honeybees live in bee hives, wild bees build individual nests to raise their young. We can provide them with a special place built just for this purpose. For example, hollow "nest stalks" made of bamboo or reed are suitable for some types of wild bees. It is essential to smooth out the ends (with sandpaper, for instance), so that the bees cannot injure themselves on sharp edges or splitters when entering the nest. It is also important to ensure that the stalk does not crumple and that the openings are large enough for little bees. For ground-nesting bees a box or dish with loose sand and no plants is a good idea. Wild bees prefer nesting places in direct sunlight.



With their colorful flowers, garden cosmos plants are not just aesthetically pleasing, they are also very bee-friendly. Our LECHUZA planters guarantee nagnificent blooms!



HELPING THE BEES 3: BALCONY IN BLOOM

Even with very little space, there's a lot you can do for bees. Flowering plants in yellow and blue are especially attractive to bees (they cannot see the color red). Lavender, sage, verbena, or silkweed are rich in nectar, easy to plant in flower pots, and also look beautiful.



Anyone afraid of stinging insects might think twice about attracting a swarm of bees into their garden. But, there's no need to worry. Honeybees are very peaceful creatures and only sting when threatened. There's nothing to fear if you simply leave them alone. Most types of wild bees do not even have a stinger. Here's to a bee-friendly neighborhood!



HELPING THE BEES 1:

EMBRACE WILDLIFE

While perfectly manicured, weed-free lawns may

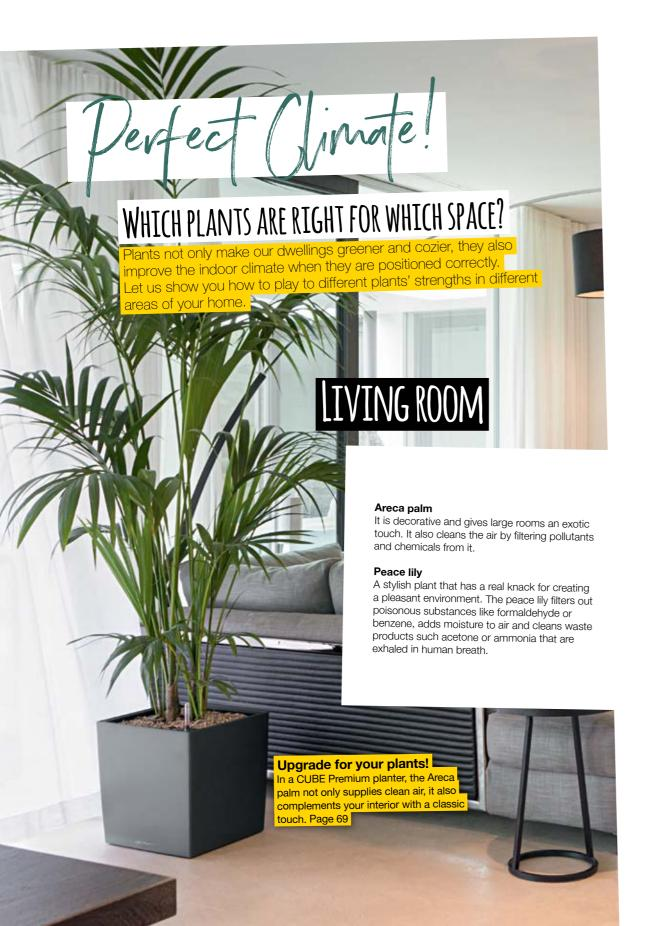
still be considered the norm, they do nothing

to help the bees. Wild flowering fields on

the other hand are a paradise for bees.









Dragon tree (Dracaena)

Grows quickly and is great for use as an eye-catcher or room divider in offices. It also fights against the dry air often seen in such spaces by releasing moisture through its leaves. And, it loves the warm indoor climate.





Elegantly designed

classic ...

interpretation!

page 73.

... with a modern

Our QUADRO LS on



Simple and beautiful

Harmonious eye-catcher for any room: CUBICO Color on page 64.

Our premium cube High-quality gloss or elegant matte metallic look: CUBE Premium on page 69.

Plants for the shower

Invigorating!

Aglaonema

Green lily

pollutants from the air.

Unique elegance For a very exclusive effect: RONDO Premium on page 73.

Canno Cede preē HAVAL



IRRESISTIBLY-STYLISH DESIGN WITH AN UNFORGETTABLE FEEL AND SUBTLE, NUANCED COLORS.

FOR EVERYONE WHO LOVES LUXURY AND CAN APPRECIATE THE CHARM OF UNMISTAKABLY BEAUTIFUL DESIGN.

PURE LUXURY

True elegance is found in tasteful understatement. HAVALO planters are both elegant and authentic and can be combined for a balanced look.

Exclusively for HAVALO

Our HAVALO planters feature a stunning matte finish that is finely profiled using a rotation process – exclusive luxury that is sure to set a stylishly impressive scene.





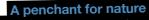
MOON GREY BASALT GREY SEASHELL NUDE





Less is more

Here's to simplicity. Minimalism is at the core of the Japandi style, with the philosophy that interior decorating should be limited to the basic essentials. Calm, serene, focused yet still comfy!




Organic forms, natural materials, and pristine colors:
That's Japandi in a nutshell. Wooden flatware and decorative pieces, stone and ceramic create a peaceful and calm ambiance. And everything is balanced out with subtly arranged plants in muted hues.
A pair of bold accents creates a marvelous contrast.



Harmonious combinations

A love of simple forms and natural materials connects the Scandinavian with the Japanese in the most harmonious way imaginable.

Furniture is functional yet timeless and stylish.





More elegant and graceful than any other plant, orchids are simply the perfect way to decorate any windowsill. Let us show you how to properly care for these sophisticated beauties!

CORRECT LOCATION

Orchids need plenty of light, but are sensitive to very bright, direct sunlight. A spot in a window facing east or west is ideal!

CORRECT WATERING

As tropical epiphytes, orchids thrive in highly-humid environments, but they detest waterlogging!

Tip: An irrigation system enables orchids to supply themselves with the right amount of water anytime.

PROPER FERTILIZATION

Less is more: Orchids aren't very demanding when it comes to nutrients, so it's easy to over-fertilize them. We recommend our special orchid substrate for a balanced supply of nutrients (page 80).

1. MINI PHALAENOPSIS

Sometimes called the "butterfly orchid" due to the characteristic shape of its blossoms, this plant blooms magnificently all year round.

2. CAMBRIA

This exceptionally high-growing orchid is a breed of countless exotic orchid types. It is relatively easy to care for, making it a good choice for people who are new to orchids.

3. CATTLEYA

This plant's petals are long and often quite vivid. Some sub-species of Cattleya are also spotted and very fragrant

4. COELOGYNE

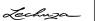
In the lofty heights of the Himalaya foothills, the coelogyne features striking bulbs and clusters of lacy flowers.

5. VANDA

This orchid actually originates from Southeast Asia. However, its dense leaves and large, boldly-colored flowers have earned it a number of fans around these parts as well.



FOR MORE INFORMATION AND GREAT SOURCES OF INSPIRATION VISIT OUR WEBSITE OR USE THE QR CODE BELOW.





High ceilings create an almost breathtaking expanse. But, this can also quickly make a room seem cold and uninviting. The solution: High shelves, pictures, or even high-growing or climbing plants, such as the schefflera.

Living with more than two plants can wind up being a lot of work, but not with LECHUZA!

Discover our unique watering system! Plants naturally know best how much water they need for optimal growth. Simply fill the water reservoir and put up your feet! The water level indicator clearly shows how long the water

and unfinished concrete walls are the perfect backdrop for prominent plants in deep shades of green.

With plenty of room to spread out, it's no wonder lofts are so popular and highly coveted in the real estate market. Their spacious rooms

DESIGN TIPS FOR LARGE ROOMS





Intriguing contrasts

Black and white are often considered "colorless" and are traditional favorites for lofts. Basic pieces in these colors give the room stability and structure, and you can build on this to set accents in bold shades here and there







TIPS FOR LOFT APARTMENTS

- Clearly separate living areas with plants, room dividers or rugs
- For very high spaces, include the top floor (gallery)
- Décor, décor, décor: add large sculptures, lamps, pictures, vases, etc.
- Lights on: give more comfort with spots, downlights, lanterns, or low-hanging lamps
- Use "sound absorbers," such as full shelves, fabric tapestries or large plants

Exciting perspectives
CURSIVO Premium creates a dynamic ambiance. Page 70

Live Lofty

Slender yet stable
Our CILINDRO Color was made for large spaces!
Page 63

Space filling Create new living areas with our CARARO Premium on page 67.

JJO YOUR PLANT PAL

MAKE GARDENING CHILD'S PLAY

watch, learn! Our OJO fits in any child's room and

The perfect spot

Desk, nightstand, windowsill – OJO fits anywhere. Wherever you put your plant, make sure it always gets enough sunlight.

You can always depend on OJO!

OJO is always there for you when you need it. And even when you aren't home, it will take good care of your plants for you. With its integrated water reservoir, OJO always supplies your plant with just the right amount of water.

How to plant your OJO:

- 1. Place the wick in the plant pot and then place the plant pot into OJO.
 - 2. Fill the reservoir with water
- 3. Magic! Once the water reservoir is full OJO's eyes suddenly turn blue! This way, you'll always know whether your plant has enough water.



Experiment and discover the world around you

Once you've planted your OJO, sit back and watch it grow! This is especially exciting with plants that are still small because they grow very quickly in the beginning!





GREAT ACCESSORIES

Everything you need for your OJO

Our great accessories make it easy for you to fill your new plant pal!









Watch it grow!
Now you can watch your
OJO's hair grow!







LECHUZA PLANT SUBSTRATES

THE RIGHT SUBSTRATE FOR EVERY APPLICATION

Light? Yes! Water? Got it! An adequately sized planter? Check! Now all you need is the optimum soil for the perfect plant experience and you're sure to find the right one from our selection of four exclusive plant substrates!

THE BEST ALTERNATIVE TO NORMAL SOIL

- EVEN DISTRIBUTION OF NUTRIENTS
- KEEPS FOR YEARS, NO NEED TO REPLACE
- OPTIMUM SUPPLY OF AIR AND WATER
- SIMPLE, CLEAN FILLING









DON'T FORGET TO FERTILIZE!

SLOW-RELEASE FERTILIZER
WITH TRACE ELEMENTS

FOR FLOWERING PLANTS FOR NON-FLOWERING PLANTS



- PERFECT
- Stable nutrient release over a period of 6-8 months
- Ideal for use in water reservoirs
- Magnificent blooms the entire season
- Green leaves, healthy plants

LIQUID FERTILIZER FOR ORCHIDS



- Optimum water and nutrient supply
- Gorgeous + healthy plants
- Easy dosing

LEAF SHINE SPRAY FOR ORCHIDS



- Wellness for your orchids
- Gentle cleaning
- Healthy shine



OUR ASSORTMENT

You will find our wide range of products along with dimensions, various colors, and order numbers on the following pages. The items are sorted alphabetically to ensure you find your desired product quickly and easily.

TIP: NOTE THE PAGE REFERENCES ON OUR INSPIRATION PAGES!



EASTLY FIND WHAT YOU'RE LOOKING FOR





This symbol indicates that the plant features the "wick" watering system. This makes planting unnecessary. Simply place the wick in the grow pot and you're done!

SUITABLE FOR OUTDOOR USE

BALCONERA Color



Ø 8L -

BALCONERA Color 50 // $50 \times 19 \times 19$ cm white: Art. No. 15670 nutmeg: Art. No. 15674 slate: Art. No. 15673



BALCONERA Color 80 // 79×19×19 cm white: Art. No. 15680 nutmeg: Art. No. 15684 slate: Art. No. 15683

BALCONERA 80 has two separate planter liners for easy and convenient planting.

BALCONERA Cottage





BALCONERA Cottage 50 // $50 \times 19 \times 19 cm$ white: Art. No. 15600 mocha: Art. No. 15605 granite: Art. No. 15602



Interchangeable planter liner
All of the planters in the

BALCONERA line have interchangeable plant liners.

BALCONERA Cottage 80 // 79 × 19 × 19 cm white: Art. No. 15610 mocha: Art. No. 15615 oranite: Art. No. 15612

BALCONERA 80 has two separate planter liners for

easy and convenient planting.



BALCONERA Stone





BALCONERA Stone 50 // $50 \times 19 \times 19$ cm stone gray: Art. No. 15650 sand beige: Art. No. 15651 graphite black: Art. No. 15652



BALCONERA Stone 80 // $79 \times 19 \times 19 cm$ stone grey: Art. No. 15660 sand beige: Art. No. 15661 graphite black: Art. No. 15662

BALCONERA 80 has two separate planter liners for easy and convenient planting.

CANTO Stone





CANTO Stone 30 low // $30 \times 30 \times 30 \times 30$ cm stone grey: Art. No. 13700 sand beige: Art. No. 13701 graphite black: Art. No. 13702



CANTO Stone 30 high // 30 × 30 × 56 cm stone grey: Art. No. 13600 sand beige: Art. No. 13601 graphite black: Art. No. 13602









CANTO Stone 40 low // $40 \times 40 \times 40 \times 40$ cm stone grey: Art. No. 13720 sand beige: Art. No. 13721 graphite black: Art. No. 13722



CANTO Stone 40 high // 40 × 40 × 76 cm stone grey: Art. No. 13620 sand beige: Art. No. 13621 graphite black: Art. No. 13622



Integrated handles to easily lift the planter liner

CILINDRO Color





CILINDRO Color 23 *// 23 × 41 cm* white: Art. No. 13940 sunset orange: Art. No. 13943 slate: Art. No. 13943



CILINDRO Color 32 // 32 × 56 cm white: Art. No. 13950 sunset orange: Art. No. 13952 slate: Art. No. 13953



CLASSICO Color



© 2.5L - white: A nutmeg

CLASSICO Color 18 // 18 × 17 cm white: Art. No. 13261 nutmeg: Art. No. 13262 slate: Art. No. 13263



CLASSICO Color 28 // 28 × 26 cm white: Art. No. 13190 nutmeg: Art. No. 13203 slate: Art. No. 13204



CLASSICO Color 43 // 43 × 40 cm white: Art. No. 13230 nutmeg: Art. No. 13243 slate: Art. No. 13244

Ø 5L -

CLASSICO Color 21 *II* 21 × 20 cm white: Art. No. 13170 nutmeg: Art. No. 13183 slate: Art. No. 13184



CLASSICO Color 35 // 35 × 33 cm white: Art. No. 13210 nutmeg: Art. No. 13223 slate: Art. No. 13224

CUBE Cottage



CUBE Cottage 30 // 30×30×30 cm white: Art. No. 15376 mocha: Art. No. 15375 granite: Art. No. 15372



CUBE Cottage 50 // 50 × 50 × 50 cm white: Art. No. 15390 mocha: Art. No. 15395 granite: Art. No. 15392



CUBE Cottage 40 // 40 × 40 × 40 cm white: Art. No. 15380 mocha: Art. No. 15385 granite: Art. No. 15382



Need to switch?
The CUBE 40 planter liner also fits in CUBICO 40 and TRIO 40.

CUBETO Stone





CUBETO Stone 30 // 30 × 13 cm stone grey: Art. No. 13830 sand beige: Art. No. 13831 graphite black: Art. No. 13832





CUBETO Stone 40 // 40 × 18 cm stone grey: Art. No. 13840 sand beige: Art. No. 13841 graphite black: Art. No. 13842

CUBICO Color





CUBICO Color 22 // 22×22×41 cm white: Art. No. 13160 slate: Art. No. 13164 nutmeg: Art. No. 13161



CUBICO Color 40 // $40 \times 40 \times 75$ cm white: Art. No. 13150 slate: Art. No. 13158 nutmeg: Art. No. 13151



CUBICO Color 30 // $30 \times 30 \times 56$ cm white: Art. No. 13130 slate: Art. No. 13138 nutmeg: Art. No. 13133

CUBICO Cottage







CUBICO Cottage 30 // $30 \times 30 \times 56$ cm white: Art. No. 15226 granite: Art. No. 15222 mocha: Art. No. 15225



CUBICO Cottage 40 // $40 \times 40 \times 75$ cm white: Art. No. 15246 granite: Art. No. 15242 mocha: Art. No. 15245

Furniture stackable chairs



Stackable chair // 58×57×84 cm white: Art. No. 10900 granite: Art. No. 10903 mocha: Art. No. 10904











Furniture dining table



Dining table // 90 × 90 × 75 cm white: Art. No. 10910 granite: Art. No. 10913 mocha: Art. No. 10912

Dining table HPL // 90 × 90 × 75 cm white: Art. No. 10914 granite: Art. No. 10915

Dining table // $160 \times 90 \times 75 \ cm$ white: Art. No. 10930 granite: Art. No. 10933 mocha: Art. No. 10932



Dining table HPL // 160×90×75 cm white: Art. No. 10934 granite: Art. No. 10935

NIDO Cottage



NIDO Cottage // 27×23 cm white: Art. No. 15190 granite: Art. No. 15193 mocha: Art. No. 15195





TRIO Cottage



Ø3×14L-♦ 3×4L-

TRIO Cottage 30 // $100 \times 32 \times 34$ cm white: Art. No. 15000 granite: Art. No. 15003 mocha: Art. No. 15005



TRIO Cottage 40 // 130 × 42 × 44 cm white: Art. No. 15020 granite: Art. No. 15023 mocha: Art. No. 15025

CLEVER COMBINATION

LECHUZA MAKES IT EASY FOR YOU TO EXCHANGE PLANTER LINERS BETWEEN DIFFERENT PLANTERS. HERE YOU CAN SEE WHICH PLANTERS HAVE THE SAME PLANTER LINERS TO OFFER YOU GREAT COMBINATION OPTIONS.

CUBICO COLOR 22	CUBICO COLOR 30	CUBE COTTAGE 30	CUBICO COLOR 40	CILINDRO COLOR 23	CILINDRO COLOR 32	BALCONERA COLOR 50	BALCONERA COLOR 80
CUBICO PREMIUM 22	CUBICO COTTAGE 30	CUBE PREMIUM 30	CUBICO COTTAGE 40	HAVALO 30	HAVALO 40	BALCONERA COTTAGE 50	BALCONERA COTTAGE 80
	CUBICO PREMIUM 30	CURSIVO PREMIUM 30	CUBICO PREMIUM 40			BALCONERA STONE 50	BALCONERA STONE 80
	TRIO COTTAGE 30		TRIO COTTAGE 40				
			CUBICO ALTO 40				
			CUBE COTTAGE 40				
			CUBE PREMIUM 40				
			CURSIVO PREMIUM 40				

Practical: In the fall, balconies, patios, and garden plants can easily be moved together with the planter liner to an indoor planter and returned outdoors in the sprin. This keeps your planter arrangements all year and allows you to redesign them and add seasonal plantings with ease!

RECOMMENDED FOR INDOOR USE

CANTO Stone 14





CANTO Stone 14 // $14 \times 14 \times 14 \times 14$ cm stone grey: Art. No. 13470 sand beige: Art. No. 13471 graphite black: Art. No. 13472

Natural stone finish

The CANTO Stone column/cube, BALCONERA Stone and CUBETO bowl planter also feature a natural stone look.

CARARO Premium





CARARO Premium // 75 × 43 × 30 cm white high-gloss: Art. No. 18800 charcoal metallic: Art. No. 18803 scarlet red high-gloss: Art. No. 18829 taupe high-gloss: Art. No. 18804 black high-gloss: Art. No. 18809 silver metallic: Art. No. 18808 espresso metallic: Art. No. 18827



CLASSICO Premium LS





CLASSICO Premium LS 21 $\prime\prime$ 21 \times 20 cm white high-gloss: Art. No. 16020 charcoal metallic: Art. No. 16023 scarlet red high-gloss: Art. No. 16027 taupe high-gloss: Art. No. 16025 black high-gloss: Art. No. 16029 silver metallic: Art. No. 16028 espresso metallic: Art. No. 16021



CLASSICO Premium LS 35 // 35 × 33 cm white high-gloss: Art. No. 16060 charcoal metallic: Art. No. 16063 scarlet red high-gloss: Art. No. 16067 taupe high-gloss: Art. No. 16065 black high-gloss: Art. No. 16069 silver metallic: Art. No. 16068 espresso metallic: Art. No. 16061



CLASSICO Premium LS 50 // 50×47 cm white high-gloss: Art. No. 16100 charcoal metallic: Art. No. 16103 scarlet red high-gloss: Art. No. 16107 taupe high-gloss: Art. No. 16105 black high-gloss: Art. No. 16109 silver metallic: Art. No. 16108

espresso metallic: Art. No. 16101



CLASSICO Premium LS 28 // 28×26 cm white high-gloss: Art. No. 16040 charcoal metallic: Art. No. 16043 scarlet red high-gloss: Art. No. 16047 taupe high-gloss: Art. No. 16045 black high-gloss: Art. No. 16049 silver metallic: Art. No. 16048 espresso metallic: Art. No. 16041



CLASSICO Premium LS 43 // 43×40 cm white high-gloss: Art. No. 16080 charcoal metallic: Art. No. 16083 scarlet red high-gloss: Art. No. 16087 taupe high-gloss: Art. No. 16085 black high-gloss: Art. No. 16089 silver metallic: Art. No. 16088 espresso metallic: Art. No. 16081





CLASSICO Premium





CLASSICO Premium 60 // 60 × 56 cm white high-gloss: Art. No. 14500 charcoal metallic: Art. No. 14503 scarlet red high-gloss: Art. No. 14529 taupe high-gloss: Art. No. 14506 black high-gloss: Art. No. 14509 silver metallic: Art. No. 14508 espresso metallic: Art. No. 14527



CLASSICO Premium 70 // 70×65 cm white high-gloss; Art. No. 14600 charcoal metallic: Art. No. 14603 scarlet red high-gloss: Art. No. 14629 taupe high-gloss: Art. No. 14606 black high-gloss: Art. No. 14609 silver metallic: Art. No. 14608 espresso metallic: Art. No. 14627

CUBE Color 16 // 17×17×16 cm

white: Art. No. 13580

slate: Art. No. 13584

lime green: Art. No. 13585

CUBE Color





CUBE Color 14 // 14 × 14 × 14 cm white: Art. No. 13380 lime green: Art. No. 13385 slate: Art. No. 13384







CUBE Color Triple





CUBE Color Triple // 40×14×14 cm white: Art. No. 13680 lime green: Art. No. 13685 slate: Art. No. 13684





CUBE Color Green Home Wall Kit





CUBE Color Green Wall Home Kit // $48 \times 14 \times 14$ cm white: Art. No. 13398 slate: Art. No. 13399

Green Wall Home Kit by LECHUZA The stylish and practical option for creating your very own green wall.

THE LECHUZA WICK SYSTEM



CUBE Glossy





CUBE Glossy 14 // 14×14×14 cm white high-gloss: Art. No. 13510 charcoal high-gloss: Art. No. 13511 scarlet red high-gloss: Art. No. 13512





CUBE Glossy 16 // 17×17×16 cm white high-gloss: Art. No. 13520 charcoal high-gloss: Art. No. 13521 scarlet red high-gloss: Art. No. 13522

CUBE Glossy Triple





CUBE Glossy Triple // $40 \times 14 \times 14$ cm white high-gloss: Art. No. 13670 charcoal high-gloss: Art. No. 13671 scarlet red high-gloss: Art. No. 13672

CUBE Glossy Green Wall Home Kit





CUBE Glossy Green Wall Home Kit // $48 \times 14 \times 14$ cm white high-gloss: Art. No. 13523 charcoal high-gloss: Art. No. 13524 scarlet red high-gloss: Art. No. 13525

With metal strip and nagnetic bracket.

CUBE Premium









CUBE Premium 50 // 50 × 50 × 50 cm white high-gloss: Art. No. 16560 charcoal metallic: Art. No. 16563 scarlet red high-gloss: Art. No. 16567 taupe high-gloss: Art. No. 16565 black high-gloss: Art. No. 16569 silver metallic: Art. No. 16568 espresso metallic: Art. No. 16561



CUBE Premium 40 // 40 × 40 × 40 cm white high-gloss: Art. No. 16360 charcoal metallic: Art. No. 16363 scarlet red high-gloss: Art. No. 16367 taupe high-gloss: Art. No. 16365 black high-gloss: Art. No. 16369 silver metallic: Art. No. 16368 espresso metallic: Art. No. 16361





CUBICO Premium 22 // 22 × 22 × 41 cm white high-gloss: Art. No. 18460 charcoal metallic: Art. No. 18463 scarlet red high-gloss: Art. No. 18479 taupe high-gloss: Art. No. 18464 black high-gloss: Art. No. 18469 silver metallic: Art. No. 18468 espresso metallic: Art. No. 18477



CUBICO Premium 40 // 40 × 40 × 75 cm white high-gloss: Art. No. 18191 charcoal metallic: Art. No. 18194 scarlet red high-gloss: Art. No. 18193 taupe high-gloss: Art. No. 18215 black high-gloss: Art. No. 18196 silver metallic: Art. No. 18195 espresso metallic: Art. No. 18192



CUBICO Premium 30 // 30 × 30 × 56 cm white high-gloss: Art. No. 18181 charcoal metallic: Art. No. 18184 scarlet red high-gloss: Art. No. 18183 taupe high-gloss: Art. No. 18214 black high-gloss: Art. No. 18186 silver metallic: Art. No. 18185 espresso metallic: Art. No. 18182



CUBICO Premium 50 // 50 × 50 × 94 cm white high-gloss: Art. No. 18161 charcoal metallic: Art. No. 18164 scarlet red high-gloss: Art. No. 18163 taupe high-gloss: Art. No. 18168 black high-gloss: Art. No. 18166 silver metallic: Art. No. 18165 espresso metallic: Art. No. 18165

CUBICO Premium Alto





CUBICO Premium Alto // 40 × 40 × 105 cm white high-gloss: Art. No. 18230 charcoal metallic: Art. No. 18233 scarlet red high-gloss: Art. No. 18234 black high-gloss: Art. No. 18234 black high-gloss: Art. No. 18238 espresso metallic: Art. No. 18238

CURSIVO Premium





CURSIVO Premium 30 // 30 × 30 × 49 cm white high-glosss: Art. No. 16600 charcoal metallic: Art. No. 16603 scarlet red high-gloss: Art. No. 16604 black high-gloss: Art. No. 16609 silver metallic: Art. No. 16608 espresso metallic: Art. No. 16608



CURSIVO Premium 40 // 40×40×67 cm white high-gloss: Art. No. 16620 charcoal metallic: Art. No. 16623 scarlet red high-gloss: Art. No. 16625 taupe high-gloss: Art. No. 16624 black high-gloss: Art. No. 16629 silver metallic: Art. No. 16628 espresso metallic: Art. No. 16626













DELTA 20 // 40 × 15 × 18 cm white high-gloss: Art. No. 15560 charcoal metallic: Art. No. 15563 scarlet red high-gloss: Art. No. 15579 taupe high-gloss: Art. No. 15579 taupe violet high-gloss: Art. No. 15572 espresso metallic: Art. No. 15577

DELTA Premium





DELTA Premium 30 // 30 × 56 cm white high-gloss: Art. No. 15500 charcoal metallic: Art. No. 15503 scarlet red high-gloss: Art. No. 15519



DELTA Premium 40 // 40 × 75 cm white high-gloss: Art. No. 15540 charcoal metallic: Art. No. 15543 scarlet red high-gloss: Art. No. 15559



reddot design award best of the best 2008



OMINIER

NOMINIERT

2009

MINI-DELTINI/ DELTINI





MINI-DELTINI // 10 × 13 cm white high-gloss: Art. No. 14950 charcoal metallic: Art. No. 14949 scarlet red high-gloss: Art. No. 14960 taupe high-gloss: Art. No. 14959



DELTINI // 14 × 18 cm white high-gloss: Art. No. 14900 charcoal metallic: Art. No. 14903 scarlet red high-gloss: Art. No. 14919 taupe high-gloss: Art. No. 14904

Lechnza

7

MINI-CUBI/ MAXI-CUBI





MINI-CUBI // 9×9×18 cm white high-gloss: Art. No. 18120 charcoal metallic: Art. No. 18123 scarlet red high-gloss: Art. No. 18121



MAXI-CUBI // 14 × 14 × 26 cm white high-gloss: Art. No. 18050 charcoal metallic: Art. No. 18053 scarlet red high-gloss: Art. No. 18051

Orchidea





ORCHIDEA // 18 × 18 × 20 cm white matt: Art. No. 13960 scarlet red matt: Art. No. 13962 slate matt: Art. No. 13961

Vew OJO





0J0 // 21 × 21 × 15,75 cm ocean blue: Art. No. 19044 raven black: Art. No. 19047 fire red: Art. No. 19046





0.J0 // 21 × 21 × 15,75 cm ruby pink: Art. No. 19041 aquamarine: Art. No. 19043 apple green: Art. No. 19042

∫e⊮ OJO Plant Set



0J0 Plant Set // 6×24×24 cm Art. No. 19090 includes: Wheatgrass seeds, LECHUZA-PON, plant plate

QUADRO Premium LS





QUADRO Premium LS 21 // 21 × 21 × 20 cm white high-gloss: Art. No. 16127 charcoal metallic: Art. No. 16123 scarlet red high-gloss: Art. No. 16127 taupe high-gloss: Art. No. 16125 black high-gloss: Art. No. 16125 sliver metallic: Art. No. 16128 espresso metallic: Art. No. 16128



QUADRO Premium LS 35 // 35 × 35 × 33 cm white high-gloss: Art. No. 16160 charcoal metallic: Art. No. 16163 scarlet red high-gloss: Art. No. 16167 taupe high-gloss: Art. No. 16165 black high-gloss: Art. No. 16169 sliver metallic: Art. No. 16168 espresso metallic: Art. No. 16161



QUADRO Premium LS 50 // 50 × 50 × 47 cm white high-gloss: Art. No. 16280 charcoal metallic: Art. No. 16283 scarlet red high-gloss: Art. No. 16287 taupe high-gloss: Art. No. 16285 black high-gloss: Art. No. 16289 silver metallic: Art. No. 16288 espresso metallic: Art. No. 16281



QUADRO Premium LS 28 // 28 × 28 × 26 cm white high-gloss: Art. No. 16140 charcoal metallic: Art. No. 16143 scarlet red high-gloss: Art. No. 16147 taupe high-gloss: Art. No. 16145 black high-gloss: Art. No. 16149 silver metallic: Art. No. 16148 espresso metallic: Art. No. 16141



QUADRO Premium LS 43 // 43 × 43 × 40 cm white high-gloss: Art. No. 16180 charcoal metallic: Art. No. 16183 scarlet red high-gloss: Art. No. 16187 taupe high-gloss: Art. No. 16185 black high-gloss: Art. No. 16189 silver metallic: Art. No. 16188 espresso metallic: Art. No. 16181



RONDO Premium





RONDO Premium 32 // 32 × 56 cm white high-gloss: Art. No. 15780 charcoal metallic: Art. No. 15783 scarlet red high-gloss: Art. No. 15789 taupe high-gloss: Art. No. 15784 black high-gloss: Art. No. 15788 espresso metallic: Art. No. 15788 espresso metallic: Art. No. 15787



RONDO Premium 40 // 40 × 75 cm white high-gloss: Art. No. 15740 charcoal metallic: Art. No. 15743 scarlet red high-gloss: Art. No. 15759 taupe high-gloss: Art. No. 15744 black high-gloss: Art. No. 15749 silver metallic: Art. No. 15748 espresso metallic: Art. No. 15757

YULA planter





YULA planter // 17×17×15 cm white/pistachio satin: Art. No. 13872 white/grey satin: Art. No. 13862 white/pearl rose satin: Art. No. 13892

YULA plant bag





YULA plant bag // 38 × 18 × 17 cm white/pistachio satin: Art. No. 13871 white/grey satin: Art. No. 13861 white/pearl rose satin: Art. No. 13891

YULA Vase Flower





YULA Vase Flower // 14 × 14 × 21 cm white/pistachio satin: Art. No. 13873 white/grey satin: Art. No. 13863 white/pearl rose satin: Art. No. 13893

WHAT MAKES OUR LECHUZA PLANTERS SO SPECIAL?

OUR PRODUCTS NOT ONLY IMPRESS WITH WORLD-CLASS DESIGN, THEY ALSO INCLUDE COUNTLESS INGENIOUS FEATURES. EXPERIENCE LECHUZA'S UNIQUE QUALITY FOR YOURSELF!

INTELLIGENT IRRIGATION SYSTEM



All of our planters feature an intelligent irrigation system

WIDE RANGE OF ACCESSORIES



A comprehensive selection of accessories is available for many of our planters

E OF IMPACT-RESISTANT



Our planters are very sturdy and impact-resistant

100% RECYCLABLE



Our planters are 100% recyclable

ULTRALIGHT



The high-quality plastic design makes our planters as light as a feather



Our premium materials are frostproof and UV-resistant

Luxury line

Exquisite, elegant, exclusive. A line for everyone who loves luxury and can appreciate the charm of unmistakably-beautiful design. Dress your space in style – discover HAVALO.

HAVALO 25 Vase



HAVALO 25 Vase // $24 \times 24 \times 112$ cm basalt grey: Art. No. 15998 moon grey: Art. No. 15997 seashell nude: Art. No. 15996

IRRESISTIBLY-STYLISH DESIGN WITH AN UNFORGETTABLE FEEL AND SUBTLE, NUANCED COLORS.



New HAVALO 30





HAVALO 30 // 33 × 33 × 60 cm basalt grey: Art. No. 15968 moon grey: Art. No. 15967 seashell nude: Art. No. 15966

HAVALO 40





HAVALO 40 // 41 × 41 × 37 cm basalt grey: Art. No. 15978 moon grey: Art. No. 15977 seashell nude: Art. No. 15976

New HAVALO 60





HAVALO 60 // 60 × 60 × 85 cm basalt grey: Art. No. 15988 moon grey: Art. No. 15987 seashell nude: Art. No. 15986

ACCESSORIES

Original accessories from LECHUZA give you even more options for showcasing your plants. Be inspired by the possibilities.

Green Wall



Metal strip black // 48 × 0.2 × 10 cm fits: CUBE Color 14, CUBE Glossy 14, CUBE Color Triple, CUBE Glossy Triple Art. No. 13401



Metal strip black // $4 \times 6 \times 14$ cm fits: CUBE Color 14, CUBE Glossy 14, CUBE Color Triple, CUBE Glossy Triple Art. No. 13397



Green Wall Home Kit by LECHUZA
The stylish and practical option for
creating your very own green wall.

BALCONERA



BALCONERA brackets // 4.5 × 18 × 19 cm fits: BALCONERA Color/Cottage/Stone 50/80 black: Art. No. 19033 white: Art. No. 19030



BALCONERA Add-On Brackets // 54–74 cm fits: BALCONERA Color/Cottage/Stone 50/80 black: Art. No. 19035 white: Art. No. 19034



Perfect for your balcony
Practical brackets
easily attach to
balcony railings.

YULA Macramé



Macramé white // 85 cm fits: YULA planter Art. No. 13879



Trendy and practical
Artfully-stitched macramé
for hanging your
YULA planter.

Coaster



Coaster black // 26 × 5.8 cm fits: CLASSICO Color 43, CLASSICO Premium LS 43, QUADRO Premium LS 43 Art. No. 19880

Coaster black // 36×5.8 cm fits: CLASSICO Premium 60, CUBE Premium 50, CURSIVO Premium 50, CUBE Cottage 50 Art. No. 13503

 $\begin{tabular}{lll} \textbf{Coaster black} \ II. \ 30 \times 5.8 \ cm \\ \hline \ fits: CLASSICO \ Premium \ LS 50 \ OUADRO \ Premium \ LS 50, \\ \hline \ CUBE \ Premium \ 40, \ CURSIVO \ Premium \ 40, \ CUBE \ Cottage \ 40, \ CANTO \ STONE \ 40, \\ \hline \end{tabular}$

Coaster black // 42 × 5.8 cm fits: CLASSICO Premium 70 Art. No. 13603



Coaster // 32×32×4.5 cm fits: CUBICO Premium 30, CUBICO Cottage 30, CUBICO Color 30 charcoal metallic: Art. No. 13427 white: Art. No. 13425

Coaster // 41 × 41 × 4.5 cm fits: CUBICO Premium 40, CUBICO Cottage 40, CUBICO Color 40 charcoal metallic: Art. No. 13417

TRIO



Pedestal black // $98 \times 30 \times 15$ cm fits: TRIO Cottage 30, TRIO Stone 30

Pedestal black // 127 × 38 × 15 cm fits: TRIO Cottage 40 Art. No. 15032



Trellis black // 86 × 135 cm fits: TRIO Cottage 30, TRIO Stone 30 Art. No. 15011

Trellis black // 113×170 cm fits: TRIO Cottage 40 Art. No. 15031

Stick³



fits CUBE Color 14, CUBE Color 16, CUBE Color Triple, CUBE Glossy 14, CUBE Glossy 16, CUBE Glossy Triple, CANTO Stone 14, YULA planter and bag, OJO 3 wicks: Art. No. 19949

Plant plate



Plant plate // 10.3×2 cm

CUBE Color 14, CUBE Color 16, CUBE Color Triple, CUBE Glossy 14, CUBE Glossy 16, CUBE Glossy Triple, CANTO Stone 14, YULA planter, OJO Art.-No. 19091











Hand pump



LECHUZA hand pump // $200\,g$ Art. No. 19711



PON scoop large



LECHUZA-PON scoop // 1 liter bonbon: Art. No. 19063 slate: Art. No. 19062 pistachio: Art. No. 19061



PON scoop small



LECHUZA-PON scoop // 0.1 liter bonbon: Art. No. 19073 slate: Art. No. 19072 pistachio: Art. No. 19071

PICO watering aid



PICO watering aid May green: Art. No. 19916 slate: Art. No. 19943 bonbon: Art. No. 19944



YULA watering can





YULA watering can // $30 \times 14 \times 22$ cm white/pistachio satin: Art. No. 13870 white/grey satin: Art. No. 13860 white/pearl rose satin: Art. No. 13890

PLANT SUBSTRATES AND FERTILIZER

The right substrate for every need. Discover our four original LECHUZA plant substrates for your green roommates!

LECHUZA-PON



LECHUZA-PON 3 L: Art. No. 19560 6 L: Art. No. 19561 12 L: Art. No. 19562 18 L: Art. No. 19563

TERRAPON



TERRAPON 6 L: Art. No. 19571 12 L: Art. No. 19572



LECHUZA slow-

release fertilizer

LECHUZA slow-release fertilizer PERFECT FLOWER 100 g: Art. No. 19600

LECHUZA slowrelease fertilizer PERFECT LEAF



LECHUZA slow-release fertilizer PERFECT LEAF 100 g: Art. No. 19601

ORCHIDPON



ORCHIDPON 3 L: Art. No. 19580 6 L: Art. No. 19581

VEGGIEPON



VEGGIEPON 6 L: Art. No. 19591 12 L: Art. No. 19592

PERFECT ORCHID FLUID



Liquid fertilizer for orchids PERFECT ORCHID FLUID 250 ml: Art. No. 19609

ORCHID GLOSS



Leaf shine spray for orchids ORCHID GLOSS 250 ml: Art. No. 19610







LECHUZA IN STORES

HOW TO FIND US AT YOUR LOCAL RETAILER

Would you like to experience the quality of our products for yourself? Then visit your nearest retailer today and ask for LECHUZA!

How does your preferred color look in daylight? Would you prefer matte or high-gloss? And is the planter really the right size for you?

Sometimes an illustration is not enough to help you find the right planter. Your local retailer offers a wide selection from the LECHUZA assortment along with expert advice so you're sure to find the right planter.

ALWAYS INFORMED

Look for our latest flyers, brochures, and catalogs at your local retailer! That way, you will always have access to the latest information and news from LECHUZA.

No LECHUZA information in sight? Simply contact your local retailer!





LECHUZA geobra Brandstätter Stiftung & Co. KG Brandstätterstr. 2–10 . 90513 Zirndorf . Germany Phone: +49 911 9666-2660 . Fax: +49 911 9666-1303 Email: service@lechuza.com . www.lechuza.com Distributed by: **LECHUZA UK**

Phone: +44 1268 490184 . Fax: +44 1268 546446 E-mail: info@lechuza.co.uk

Many of the products featured in this catalog are protected in numerous countries by industrial property rights for geobra Brandstätter Stiftung & Co. KG. The name LECHUZA is a registered trademark © 2019. Errors, changes and printing errors excepted. This brochure was printed in Germany on chlorine-free bleached paper.

